EVBox Iqon

EVBox Iqon is the award-winning 22 kW AC charging station that provides reliable and accessible charging for all commercial locations.









Meet

EVBox Iqon

Built for commercial locations that aim to offer customers reliable EV charging with a premium look and feel.

Accessible charging

for everyone

Ergonomic cables
Intuitive 8" touchscreen
Wheelchair accessible

Manage stations

with peace of mind

Easy to install and maintain
Suitable for indoor and outdoor use

Scale easily

and earn revenue quickly

Always connected

Commercialize your Iqon stations



IDEAL FOR



Retail



Hospitality







Charging service providers



Real estate







Car fleets



Transit and transport





Cable is locked until user starts charging session.

What makes EVBox Iqon **more accessible** than other stations?

Cable unlocks so that user can plug it into the car.

Equipped with a **unique, auto-retractable cable system**, EVBox Iqon's cables are easy to handle by all users while keeping charging cables safely off the ground.

The locking plug holders and multi-language touchscreen are placed at a height that's **easily accessible to all users, whether standing or in a wheelchair.** With a premium, multiple award-winning design, EVBox Iqon guarantees your visitors and customers a seamless charging experience.



During charging, the cable is locked to the car.

ACCESSIBLE CHARGING FOR EVERYONE



Smart cable management with a 5.5 m weighted auto-retractable cable



LCD touchscreen that's 8" and multi-language



Wheelchair accessible, weatherproof, and shockproof



Two cars can charge up to 22 kW simultaneously



Universally compatible with any electric car with a Type 2 connector



User stops the session, cable unlocks.



User inserts cable into station, cable is locked.

How do I manage multiple Iqon stations with peace of mind?

Link up to 10 Iqon stations via the **Hub-Satellite configuration** to enable load balancing, which ensures that the available power supply is distributed efficiently between all connected vehicles.

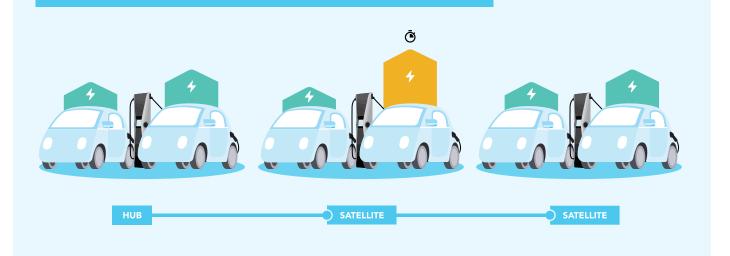
Dynamic load balancing adds another layer of safety by enabling communication between the site's energy meter and the stations. This reduces stress on the grid by adjusting how much energy can be used for EV charging in realtime.



LOAD BALANCING

You can set a maximum current for your charging network, and the stations will consume the allotted power responsibly

Every 15 minutes, the Hub charger evaluates the charging status of every car. It will then place the car that has charged the most in a queue and start charging the car that has charged the least.

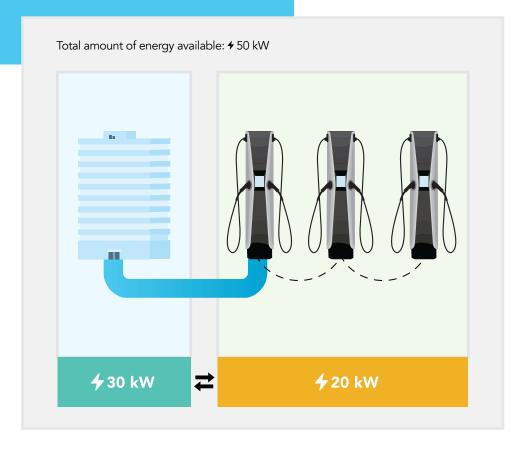


DYNAMIC LOAD BALANCING

Your stations consume the available power flexibly based on supply and demand.

If additional on-site facilities (e.g. A/C or fridges) are consuming less power, your stations can charge at a higher power.

If additional on-site facilities are consuming more power, your stations can charge using less power.



CHARGERS THAT GIVE YOU PEACE OF MIND



Wi-Fi and 4G to receive firmware updates and undergo maintenance remotely



Modular design ensures easy installation, service, and maintenance



Built-in electrical protections including RCBO and DC leakage detection



3-year warranty with an option to extend to five years



Weatherproof and shockproof for all locations



Charges up to 8 times faster than a regular outlet



How can I **earn revenue** with my stations?



Earn your investment back and create an additional revenue stream by publishing your station to a public charging map and **setting a tariff** for charging sessions. Meanwhile, you can easily **manage invoices and reimburse** the relevant charging transactions with your EVBox Iqon users.

SCALE EASILY AND EARN REVENUE QUICKLY

- Publishing your stations on a public charging map
- Set custom charging fees for charging sessions
- OCPP-compliant making it compatible with all charging management systems
- Tracks, schedules, invoices, and reimburses charging transactions
- Track, schedule, invoice, and reimburse charging transactions easily



and pay the charging fees

EV DRIVER

Technical

specifications

ELECTRICAL OUTPUT		
Max. charging capacity	Up to 22 kW per cable	
Charge mode	Mode 3 (IEC 61851) / Level 2 (UL2594)	
Output power (dual 32 A input)	2x 22 kW (3-phase, 230–400 V AC, 32 A per cable)	

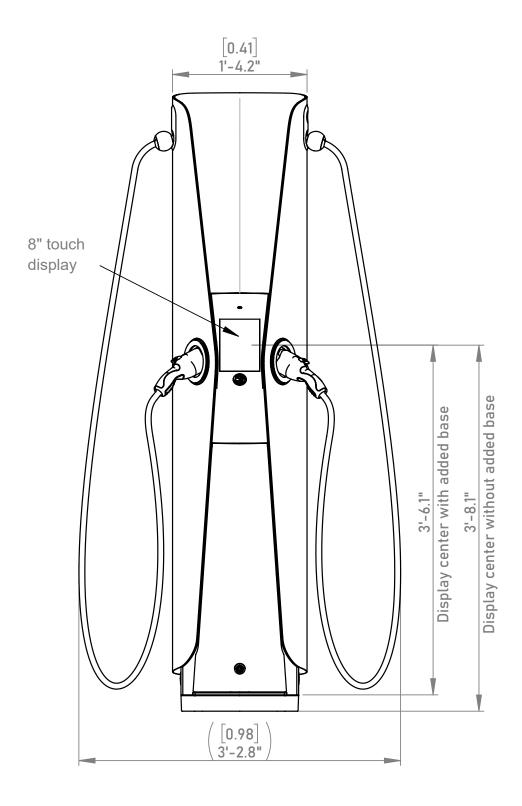
PHYSICAL PROPERTIES		
Dimensions, mm (W x H x D)	415 x 1894 x 275 mm with 50 mm removable base extension	
Weight	80 kg (excluding packaging)	
Mounting	Ground mount (free standing, wall-supported or back-to-back)	
Housing	Stainless steel	
Plastic materials	UL 94 – V0 / US-FMVSS / ISO 3795 passed, DIN 53438 F1/K1	

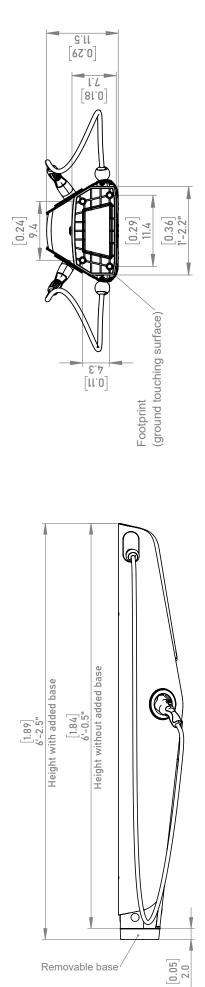
INTERFACES	
Connectors	2x Type 2 (IEC 62196-2) cables
Charging cable length	5.5 m with smart cable management system
Plug holders	With docking sensor and locking mechanism
Display	8" (20 cm) LCD IPS full color screen (768 x 1024 px) with capacitive touch, sunlight readable
Display languages	English, Spanish, French, German, Dutch
System lighting	Day/night mode, auto-adjustable light intensity, automatic system wake-up
Session activation	RFID / QR code

SAFETY AND CONNECTIVITY		
Electrical safety	Integrated RCBO 16 A or 32 A for 30 mA AC leakage detection per outlet / CCID 6 mA DC leakage detection per outlet	
Station surge protection	6 kV	
Maximum cluster size	10 dual chargers (20 connectors)	
Mobile connectivity - Hub	4G LTE-FDD CAT1 (B1/3/7/8/20) / 3G WCDMA (Band 1/8) / GSM (900/1800 Mhz)	
Connectivity - Hub	Dual band Wi-Fi 2.4/5 GHz, Bluetooth 4.0 for configuration with the EVBox Connect app, GPS	
Time synchronization - Hub	GPS / Wi-Fi	
Communication protocol - Hub	OCPP 1.5 S / 1.6 S / 1.6 J	
Enclosure rating	IEC 60529 / IP54 / IK10 / UL 50E (Type 3R)	
Collision detection	Tilt sensor	

Operating temperature	-30°C to +50°C
Operating humidity	85% @ 50°C (non-condensing)
Storage temperature	-40°C to +60°C
Storage humidity	95% @ 50°C (non-condensing)
Safety and compliance	IEC 61851-1 (2017), IEC 61851-21-2 (2018), IEC 61000-3-2 (2014), IEC 61000-3-3 (2013), EN 301 489-1 V2.2.0, EN 301 489-3 V2.1.1, EN 301 489-17 V3.2.0, EN 301 489-52 V1.1.0, EN 301 908-1 V11.1.1, EN 301 511 V12.5.1, EN 300 330 V2.1.1, EN 300 328 V2.1.1, EN 301 893 V2.1.1, EN 300 220-2 V3.1.1, CE conformity, RoHS, REACH
Metering	S-Bus MID certified class B
Smart energy management	Adjusting max. current, charging profiles, dynamic load balancing (via MAX protocol)

Technical specifications





Get started

with EVBox



TELL US YOUR PREFERENCES

Enter your preferences in this short online form **evbox.com/quote**. It's free and takes just two minutes!



GET YOUR FREE QUOTE

We'll give you a call to discuss your needs and provide you with a commitment-free price estimation.

Ł

TECHNICAL VISIT

Upon approval, our technicians will inspect your site and power capacity to determine your final installation plan and price.



INSTALLATION

Our highly-skilled and certified installers will safely set up your new station at the optimal location on your site.



MAINTENANCE & SUPPORT

Alongside our partners, we provide you with ongoing maintenance and support. We're available 24/7 online and via phone.

Get started today at evbox.com/quote



Download the manual at evbox.com/manuals

Copyright © 2020 EVBox Manufacturing B.V. Elvi®, EVBox® and the EVBox logo are registered trademarks. All rights reserved. EVBox has compiled this document to the best of its knowledge but does not warrant that all information provided is error-free; EVBox does not accept liability in that respect. All specifications are approximates only. The limited warranty conditions are stated in the applicable EVBox general terms and conditions. EVBPI_ELVI_EN_052020 © EVBox Manufacturing B.V.

EVBox Manufacturing B.V., Kabelweg 47, 1014 BA, Amsterdam, The Netherlands, evbox.com/support

